



**Balance  
Nature &  
Beauty**

300 x 1200 mm  
200 x 1200 mm

**ST= P  
ROSER**  
Series

**FULL  
BODY**

VITRIFIED TILES

A close-up photograph of a person's hands shaping a piece of clay on a pottery wheel. The hands are positioned to guide the clay as it rotates. The background is dark and out of focus, emphasizing the hands and the clay. The overall image has a dark, moody aesthetic with a blue-green tint.

# Clay Art.

**FULL**  
**BODY**  
VITRIFIED TILES

**RISER**

**RISER**

**RISER**


**RISER**

**LOWER FLOOR**

**UPPER FLOOR**


**WALL**





## Sandy Series Color Range

---



**BLACK**




**NERO**



**CHOCO**




**COPPER**




**KOTA**



**VERDE**



**ROMAN**



**MOCHA**




**DOVE**



**BEIGE**



**CREMA**



**WHITE**

# Light Series

**SANDY CREMA**




300 x 1200 mm



200 x 1200 mm

Surface  
Satin / Polish

**SANDY DOVE**



300 x 1200 mm



200 x 1200 mm

Surface  
Satin / Polish

**SANDY BEIGE**



300 x 1200 mm



200 x 1200 mm

Surface  
Satin / Polish

**SANDY ROMAN**



300 x 1200 mm



200 x 1200 mm

Surface  
Satin / Polish

**SANDY MOCHA**



300 x 1200 mm




200 x 1200 mm


Surface  
Satin / Polish

# Dark Series

**SANDY CHOCO**



300 x 1200 mm



200 x 1200 mm

Surface  
Satin / Polish

**SANDY NERO**



300 x 1200 mm



200 x 1200 mm

Surface  
Satin / Polish

**SANDY VERDE**



300 x 1200 mm



200 x 1200 mm

Surface  
Satin / Polish

**SANDY COPPER**



300 x 1200 mm



200 x 1200 mm

Surface  
Satin / Polish

**SANDY KOTO**



300 x 1200 mm




200 x 1200 mm

Surface  
Satin / Polish

# Special Series

**SANDY CWHITE**



300 x 1200 mm




200 x 1200 mm

Surface  
Satin / Polish

**SANDY BLACK**



300 x 1200 mm



200 x 1200 mm

Surface  
Satin / Polish

**STEP**  
**ROSER**  
Series

Size  
300 x 1200 mm  
200 x 1200 mm

## APPLICATIONS

---



URBAN  
CANTERS



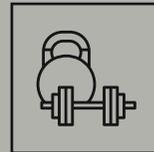
RESIDENTIAL  
CENTRES



KITCHENS



HOSPITALS



SPORT  
CENTRES



HOUSES  
INDOOR



CLINICAL



BATHROOMS



SPAS



SHOPPING  
PLACES



EXTRENAL  
WALL COVERING



TRAFFIC  
AREAS



OUTDOOR



CENTRES FOR  
CHILDHOOD

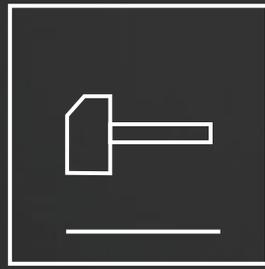


SCHOOLS



Surface  
**Satin / Polish**

**300 x 1200 mm**  
**200 x 1200 mm**



## **Solid**

Solid, strong and uniform, it maintains its appearance even in the event of extreme wear and damage.



## **Safe, Clean, Fireproof**

Sanitisable, resistant to acid, easy to clean, does not burn and does not release harmful substances



## **Highly Sustainable**


Porcelain stoneware reduced with maximum respect for the environment and for workers. Long-lasting and recyclable.

## Special Series

---

**SANDY BLACK**

Surface  
**Satin / Polish**



**300 x 1200 mm**



**200 x 1200 mm**



Floor  
Tiles



Gloss  
Finish



Matt  
Finish



Water  
Proof




**SANDY BLACK**

## Dark Series

---

**SANDY** CHOCO

Surface  
**Satin / Polish**



**300 x 1200 mm**



**200 x 1200 mm**



Floor  
Tiles



Gloss  
Finish



Matt  
Finish



Water  
Proof




**SANDY** CHOCO

## Dark Series


---

### **SANDY** NERO

Surface  
**Satin / Polish**



**300 x 1200 mm**



**200 x 1200 mm**



Floor  
Tiles



Gloss  
Finish



Matt  
Finish



Water  
Proof



**SANDY NERO**

## Dark Series

---

### **SANDY COPPER**

Surface  
**Satin / Polish**



**300 x 1200 mm**



**200 x 1200 mm**



Floor  
Tiles



Gloss  
Finish



Matt  
Finish



Water  
Proof




**SANDY COPPER**

## Dark Series

---

**SANDY KOTA**

Surface  
**Satin / Polish**



**300 x 1200 mm**



**200 x 1200 mm**



Floor  
Tiles



Gloss  
Finish



Matt  
Finish



Water  
Proof



**SANDY** KOTA

## Dark Series

---

**SANDY** VERDE

Surface  
**Satin / Polish**



**300 x 1200 mm**



**200 x 1200 mm**



Floor  
Tiles



Gloss  
Finish



Matt  
Finish



Water  
Proof




**SANDY VERDE**

## Light Series


---

**SANDY** ROMAN

Surface  
**Satin / Polish**



**300 x 1200 mm**



**200 x 1200 mm**



Floor  
Tiles



Gloss  
Finish



Matt  
Finish



Water  
Proof



**SANDY ROMAN**

## Light Series

---

**SANDY** MOCHA

Surface  
**Satin / Polish**



**300 x 1200 mm**



**200 x 1200 mm**



Floor  
Tiles



Gloss  
Finish



Matt  
Finish



Water  
Proof



**SANDY MOCHA**

## Light Series

---

**SANDY DOVE**

Surface  
**Satin / Polish**



**300 x 1200 mm**



**200 x 1200 mm**



Floor  
Tiles



Gloss  
Finish



Matt  
Finish



Water  
Proof



**SANDY DOVE**

## Light Series


---

**SANDY CREMA**

Surface  
**Satin / Polish**



**300 x 1200 mm**



**200 x 1200 mm**



Floor  
Tiles



Gloss  
Finish



Matt  
Finish



Water  
Proof




**SANDY CREMA**

## Light Series


---

**SANDY** BEIGE

Surface  
**Satin / Polish**



**300 x 1200 mm**



**200 x 1200 mm**



Floor  
Tiles



Gloss  
Finish



Matt  
Finish



Water  
Proof



**SANDY** BEIGE

## Special Series


---

**SANDY** WHITE

Surface  
**Satin / Polish**



**300 x 1200 mm**



**200 x 1200 mm**



Floor  
Tiles



Gloss  
Finish



Matt  
Finish



Water  
Proof



**SANDY** WHITE

## TECHNICAL SPECIFICATION

TECHNICAL DETAILS	STANDARD AS PER ISO-13006/EN176 GROUP Bla	MEAN VALUE OF OUR FULL BODY VITRIFIED TILES	METHOD OF TEST
Deviation In Length & Width	±0.60%	±0.10%	ISO-10545-2
Deviation In Thickness	±5.00%	±2.00%	ISO-10545-2
Straightness Of Sides	±0.50%	±0.10%	ISO-10545-2
Rectangularity	±0.60%	±0.10%	ISO-10545-2
Surface Flatness	±0.50%	±0.10%	ISO-10545-2
Glossiness	Gloss Meter	Min. 90%	Glossmeter
Water Absorption	≤0.50%	E≤0.05%	ISO-10545-3
Breaking Strength	1300 N	2000 N	ISO-10545-4
Abrasion Resistance	Max. 175mm <sup>3</sup>	Max. 145mm <sup>3</sup>	ISO-10545-6
Moh's Hardness	Min. 6	≥ 6*	EN 101
Frost Resistance	Frost Proof	Frost Proof	ISO-10545-12
Thermal Shock	No Damage	No Damage	ISO-10545-9
Moisture Expansion	Null	Null	ISO-10545-10
Thermal Expansion	<9x10 <sup>-6</sup>	≥ 6 x 10 <sup>-6</sup>	ISO-10545-8
Resistance of House Hold Chemical	No Damage	No Damage	ISO-10545-13
Stain Resistance	Resistance	Resistance	ISO-10545-14
Slip Resistance (friction Co Efficient)	> 0.40	> 0.40	ISO-10545-17

**DISCLAIMER :**

Icon reserves the right to delete & amend either totally or partially, any of the colors, shapes, sizes, references and other technical specifications contained in this catalogue at anytime. The colors of tiles shown in this catalogue are purely illustrative and limited to printing process. Please refer actual sample before final selection. The details of sizes, colors and references should be verified for typographical errors.

## PACKING DETAILS

	SIZE	Pcs. / Box	Weight / Box (Approx.)		Coverage Area / Box	
			Polished	Matt		
<b>STEP</b>	300 x 1200 mm	3 pcs.	23 Kg	24 Kg	11.63 / Sq. Feet	1.08 / Mtr <sup>2</sup>
	300 x 900 mm	4 pcs.	22 Kg	23 Kg	11.63 / Sq. Feet	1.08 / Mtr <sup>2</sup>
<b>RISER</b>	200 x 1200 mm	3 pcs.	14 Kg	15 Kg	7.75 / Sq. Feet	0.72 / Mtr <sup>2</sup>
	200 x 900 mm	4 pcs.	16 Kg	17 Kg	7.75 / Sq. Feet	0.72 / Mtr <sup>2</sup>



**BLUEART GRANITO PVT. LTD.**

Paneli Road, 8-A, National Highway,  
Nr. Dariyalal Resort, Morbi – 363 642 (Guj. INDIA.)

C : +91 – 89800 00211  
+91 – 89800 00215

E : [sales@blueart.in](mailto:sales@blueart.in)  
[bhavesh@blueart.in](mailto:bhavesh@blueart.in)

**Export Inquiry**

C : +91 – 89804 75947  
+91 – 89800 00604

E : [expo@blueart.in](mailto:expo@blueart.in)